SECO-LARM[®]

Electric Shear Lock

SD-993B-SS 1,500-lb (680kg.) Holding force

Concealed security for remote access and exit control of aluminum and steel doors or gates. Works with sliding, single-action, and double-action (swing through) doors and gates. Plated steel plugs and magnetic bond holds doors securely in place with approximately 1,500 pounds (680 kg) of shear holding force. Surface-Mount Brackets and U-Brackets also available for surface-mount and glass-door-mount applications (see page 2 for details).

22SW

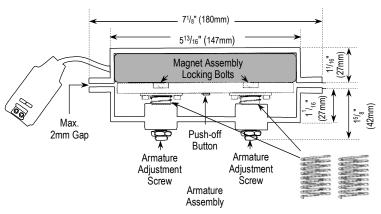
Features

- UL 294 (Access Control System Units) & UL 1034 (Burglary-Resistant Electric Lock Mechanism) Listed
- Concealed security for remote access and exit control of aluminum and steel doors or gates
- Smaller size for use with most metal door jambs
- Zinc-plated magnet and armature, aluminum anodized housing
- Works with sliding, single-action, and double-action (swing-through) doors and gates
- Use with an optional SECO-LARM digital keypad for keyless entry
- Spring-loaded locking bolts and magnetic bond holds doors securely in place with approximately 1,500 pounds (680kg) of shear holding force
- Fail-secure operation (unlocks if power is lost)
- Armature plate adjusts to compensate for gaps between door and frame
- Surface-mount bracket (SD-993S-SB) available for surface-mount installations. See page 2
- U-Bracket (SD-993S-UB) available for glass-door-mount installations (SD-993S-SB also required). See page 2

Specifications

Operating voltage		12VDC or 24VDC
Current Draw		420mA@12VDC, 210mA@24VDC
Door Gap		Max. ¹ /16" (2mm)
Weight		2lbs., 8oz. (1.1kg)
Operating temperature		32°~120° F (0°~49° C)
Dimensions	Armature Assembly	7 ¹ / ₁₆ "x1 ³ / ₁₆ "x1 ⁵ / ₈ " (180x30x42 mm)
	Magnet Housing	7 ¹ / ₁₆ "x1 ³ / ₁₆ "x1 ¹ / ₁₆ " (180x30x27 mm)

Dimensions



CE

SECO-LARM[®] U.S.A., Inc.

16842 Millikan Avenue, Irvine, CA 92606 **Phone:** (949) 261-2999 | (800) 662-0800 **Fax:** (949) 261-7326 **Website:** www.seco-larm.com **Email:** sales@seco-larm.com Copyright © 2021 SECO-LARM U.S.A, Inc. All rights reserved. All trademarks are the property of SECO-LARM U.S.A., Inc. or their respective owners. The SECO-LARM policy is one of continual development. For that reason, SECO-LARM reserves the right to change prices and specifications without notice. SECO-LARM is not responsible for misprints.

SECO-LARM® *ENFORCER®* CRIMEBUSTER® CBA® *SLI® JE*®

PI_SD-993B-SS_210120.docx

Access

Brackets for SD-993B-SS

Surface-Mount Bracket SD-993S-SB

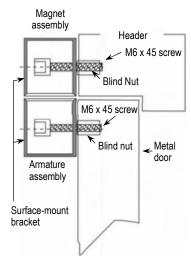




Installation

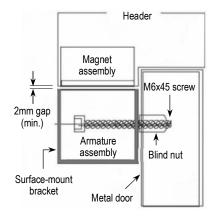
For surface mounting SD-993S-SB

Surface-mount (Magnet and armature) Use 2 x surface-mount brackets



The magnet assembly is in the bracket above the door and the armature assembly is in the bracket on the door.

Flush-mount magnet Surface-mount armature Use 1 surface-mount bracket

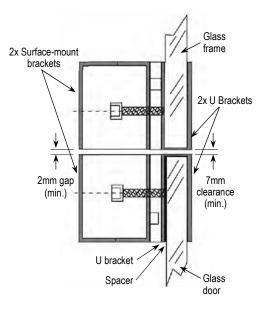


The magnet assembly is flush to the door frame or header and the armature assembly is in the bracket on the door.

For glass door mounting SD-993S-UB

U-Bracket (Glass Door) SD-993S-UB

May require 1 or more SD-993S-SB and SD-993S-UB bracket kits, depending on the glass door configuration



NOTE: Single glass door with a glass frame illustrated above.