

# ST-L0521-TUQ USB Keystone Charger Manual



#### Features:

- Snap-in style USB Keystone Charger adapter
- 2.8A Max. output for faster charging
- Uses the latest USB identification circuit; compatible with most devices
- Useful for equipment racks, conference rooms, AV systems, planes, boats, buses, gyms, etc.
- Built-in blue power indicator LED
- Connect multiple units together to charge multiple devices simultaneously
- Synchronous rectification, high efficiency
- Power input with reverse polarity protection diode
- Provides complete fault protection such as under-voltage lockout, output short-circuit protection, overcurrent protection, and thermal shutdown

#### Installation:

The USB Keystone Charger fits all standard telecommunications wall plates.

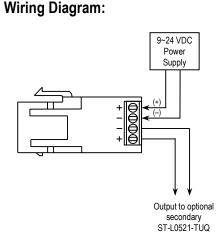
- Connect a 9~24 VDC power supply to the input power terminals using 18~24 AWG wire. Daisy chain multiple chargers if desired.
- 2. Snap the charger into the wall plate from the back.
- 3. Check clearance behind adapter to ensure space for proper bend-radius of cables.
- Check to see that the LED power indicator is lit and connect a USB device to be charged.

### Specifications:

Input voltage	9~24 VDC
Output voltage	5VDC±5%
Output current	2.8A max.*
Standby current	<2mA
Dimensions	<sup>11</sup> / <sub>16</sub> "x <sup>13</sup> / <sub>16</sub> "x1 <sup>5</sup> / <sub>8</sub> " (17x21x41 mm)

\*The current drawn by a connected device will depend on the connected device's charge controller IC.

NOTE: Recommended power supply - ST-UV12-S5.0Q.

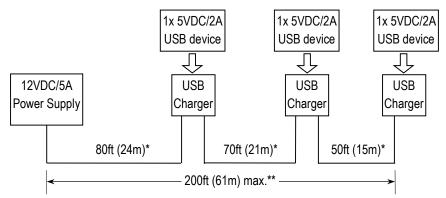


## SECO-LARM<sup>®</sup> **SL/**<sup>®</sup>



#### ENFORCER USB Keystone Charger

### Sample Installation (Using Cat6 Cable):




#### NOTES:

- 1. The maximum distance shown above is dependent on the wire gauge, number of wires used, types of devices connected, number of devices connected, and power supply.
- 2. For a 12VDC/5A power supply, maximum distance\*\* can be calculated with 1200ft/x, where "x" is the total current draw of the connected devices. For example, if three 5VDC/1A devices are connected, then maximum distance is 1,200ft/3 = 400ft (122m).
- 3. The maximum number of devices that can be connected to a 12VDC/5A power supply is three 5VDC/2A devices or six 5VDC/1A devices.

\*Arbitrary distances for illustrative purposes only. \*\*Using all 4 pairs of a Cat6 cable.

### Also Available from SECO-LARM<sup>®</sup>:



WARRANTY: This SECO-LARM product is warranted against defects in material and workmanship while used in normal service for one (1) year from the date of sale to the original customer.

NOTICE: The SECO-LARM policy is one of continual development and improvement. For that reason, SECO-LARM reserves the right to change specifications without notice. SECO-LARM is also not responsible for misprints. All trademarks are the property of SECO-LARM U.S.A., Inc. or their respective owners. Copyright © 2018 SECO-LARM U.S.A., Inc. All rights reserved.

## SECO-LARM<sup>®</sup> U.S.A., Inc.

16842 Millikan Avenue, Irvine, CA 92606 Website: www.seco-larm.com Phone: (949) 261-2999 | (800) 662-0800 Email: sales@seco-larm.com MI ST-L0521-TUQ 190122.docx

#### SECO-LARM U.S.A., Inc.

PITTW6