

4K HDMI Audio Extractor

MAP-A599-01Q







The ENFORCER 4K HDMI Audio Extractor extracts audio signals from any HDMI source to digital optical or analog stereo outputs to send to an audio system such as an audio/video receiver or amplifier. EDID management includes three presets—TV, bitstream, and 2-channel. It supports video pass-through resolutions up to 4K2K@50/60Hz.

- Supports video resolutions up to 4K2K@50/60Hz
- 10bits High Dynamic Range (HDR) pass through and 4:4:4 chroma subsampling
- HDMI 2.0b (full 18Gbps), HDCP 2.2, and DVI compliant
- · Extracts HDMI audio to multi-channel optical (S/PDIF) or L/R analog stereo audio
- · Allows simultaneous HDMI audio, multi-channel optical (S/PDIF), and L/R analog stereo
- Optical audio supports LPCM 2Ch, Dolby Digital 2/5.1Ch, and DTS 2/5.1Ch
- Supports HDMI High Bit Rate (HBR) audio pass through
- · Supports uncompressed audio LPCM
- Supports compressed audio DTS Digital, Dolby Digital (DTS-HD and Dolby True HD)
- Audio sample rates up to 192kHz
- Supports CEC bypass
- Includes UL-listed 5VDC power supply



Parts List

1x Audio extractor

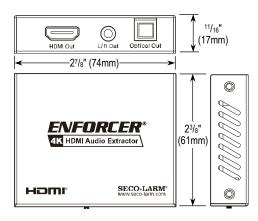
1x Power adaptor

1x Manual

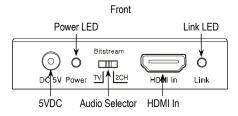
Specifications

-			
Video formats supported		HDMI 2.0b, HDCP 2.2	
Color space		RGB, YCbCr 4:4:4, YCbCr 4:2:2	
Color depth		10bit, 12bit	
Audio formats	HDMI (Pass-through)	LPCM 2.0/5.1//7.1, Dolby Digital, DTS 5.1, Dolby TrueHD, Dolby Digital Plus (DD+), DTS HD Master, Dolby Atmos, DTS-X	
supported	Optical	LPCM 2.0/5.1, Dolby Digital 2.0/5.1, DTS 2.0/5.1	
L/R Audio formats		Analog stereo 2CH	
Output video		HDMI	
Resolutions supported		4K2K@50/60Hz, 4K2K@30Hz, 1080p@120Hz, 1080p 3D@60Hz	
Video bandwidth		18Gbps	
Inputs		HDMI Type A 19-pin female	
Outputs	Video	HDMI Type A 19-pin female	
	Audio	3.5mm L/R stereo, optical (S/PDIF)	
Max. HDMI cable length (IN/OUT)		4K@60Hz, 16' (5m) / 4K@30Hz, 32' (10m) / 1080p@60Hz, 50' (15m)	
Operating voltage		5VDC	
Power supply		1A@5VDC (1 adapter)	
ESD protection (human body model)		±8kV (air-gap discharge), ±4kV (contact discharge)	
Current draw		1000mA	
Operating humidity		20~90% non-condensing	
Operating temperature		32°~104° F (0°~40° C)	
Dimensions		2 ⁷ /8"x ¹¹ / ₁₆ "x2 ³ /8" (74x17x61 mm)	
Weight		4.6-oz (130g)	

Dimensions

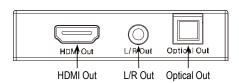


Overview



- 5VDC Power input
- Power LED On when system is powered
- Audio Selector Select the audio format
- HDMI In to HDMI source
- Link LED indicates HDMI input is detected

Rear



- HDMI Out to HDMI display
- L/R Out to external L/R audio input (amplifier, TV, powered speakers, etc.)
- Optical Out to external optical audio input (amplifier, AV recorder, etc.)

Installation

- 1. Determine the location of the extractor and how much HDMI and audio cable is needed.
- 2. Connect an HDMI cable between the extractor's HDMI IN and the HDMI source device.
- 3. Connect another HDMI cable between the extractor's HDMI OUT and the HDMI display.
- 4. Connect an audio device to the extractor's Optical Out port.
- Connect the extractor's L/R Out to the L/R audio input of another device (amplifier, powered speakers, TV input, etc.).
- 6. Select the desired audio output using the *Audio Selector* switch, choosing between *TV*, *Bitstream*, or *2CH*.
 - a. TV sets the audio output to the standard TV audio format.
 - b. **Bitstream** sets the audio output to a bitstream format, including DTS5.1, Dolby 5.1, PCM2.0, etc.
 - c. 2CH sets the audio output to the standard stereo LPCM format.
- 7. Connect the power adapter and power up the extractor and other connected device (the use of a surge protector is highly recommended).

NOTES

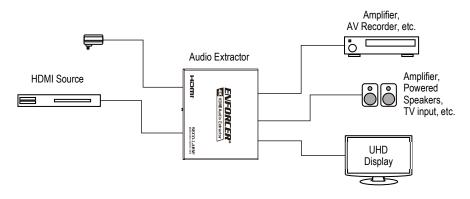
- All wiring connections should be done before power is connected. Unplug the power adaptor before connecting or disconnecting any wiring.
- Premium high-speed HDMI cables are highly recommended.

• HDMI cable lengths should be kept within the maximums shown in Fig. 1.

Fig. 1 – Maximum Cable Length Chart

Resolution	4K@60MHz	4K@30MHz	1080p@60MHz
HDMI	16' (5m)	32' (10m)	50' (15m)

Sample Application



FCC COMPLIANCE STATEMENT

THIS DEVICE COMPLIES WITH PART 15 OF THE FCC RULES. OPERATION IS SUBJECT TO THE FOLLOWING TWO CONDITIONS: (1) THIS DEVICE MAY NOT CAUSE HARMFUL INTERFERENCE AND (2) THIS DEVICE MUST ACCEPT ANY INTERFERENCE RECEIVED, INCLUDING INTERFERENCE THAT MAY CAUSE UNDESIRED OPERATION.

Notice: The changes or modifications not expressly approved by the party responsible for compliance could void the user's authority to operate the equipment. IMPORTANT NOTE: To comply with the FCC RF exposure compliance requirements, no change to the antenna or the device is permitted.

IMPORTANT: Users and installers of this product are responsible for ensuring this product complies with all national, state, and local laws and statutes related to monitoring and recording audio and video signals. SECO-LARM will not be held responsible for the use of this product in violation of any current laws or statutes.

IMPORTANT: Users and installers of this product are responsible for ensuring that the installation and configuration of this product complies with all national, state, and local laws and codes. SECO-LARM will not be held responsible for the use of this product in violation of any current laws or codes

California Proposition 65 Warning: These products may contain chemicals which are known to the State of California to cause cancer and birth defects or other reproductive harm. For more information, go to www.P65Warnings.ca.go

WARRANTY: This SECO-LARM product is warranted against defects in material and workmanship while used in normal service for one (1) year from the date of sale to the original customer. SECO-LARM's obligation is limited to the repair or replacement of any defective part if the unit is returned, transportation prepaid, to SECO-LAKM. This Warranty is void if damage is caused by or attributed to acts of God, physical or electrical misuse or abuse, neglect, repair or alteration, improper or abnormal usage, or faulty installation, or if for any other reason SECO-LARM determines that such equipment is not operating properly as a result of causes other than defects in material and workmanship. The sole obligation of SECO-LARM and the purchaser's exclusive remedy, shall be limited to the replacement or repair only, at SECO-LARM's option. In no event shall SECO-LARM be liable for any special, collateral, incidental, or consequential personal or property damage of any kind to the purchaser or anyone else.

NOTICE: The SECO-LARM policy is one of continual development and improvement. For that reason, SECO-LARM reserves the right to change specifications without notice. SECO-LARM is also not responsible for misprints. All trademarks are the property of SECO-LARM U.S.A., Inc. or their respective owners. Copyright © 2022 SECO-LARM U.S.A., Inc. All rights reserved

SECO-LARM® U.S.A., Inc.

16842 Millikan Avenue, Irvine, CA 92606 Phone: (949) 261-2999 | (800) 662-0800 Email: sales@seco-larm.com

Website: www.seco-larm.com



MI MAP-A599-01Q 220928.docx