

Sealed-Housing Weatherproof Keypads

SK-1323-SDQ Stand-Alone Keypad

SK-1323-SPQ Stand-Alone Keypad with Built-In Proximity Reader

Features

- 1,010 Users (Output #1: 1,000 users, Output #2: 10 users).
- 2 Form C relay outputs.
- Each relay has programmable output time from 1~99 seconds or toggle.
- Output #2 can be programmed for use with a doorbell.
- 2 Egress inputs and 1 door sensor input.
- Backlit keys for easy nighttime use.
- 2 Multi-colored status LEDs
- All features are programmed directly from the keypad—no need for an external programmer.
- EEPROM protects programmed information in case of power loss.
- · Optical tamper sensor for added security.
- Circuitry is potted with epoxy for outdoor use.
- Weatherproof (IP65).
- Rugged aluminum construction.

SK-1323-SPQ only

- Built-in 125kHz proximity reader
- 3 Programmable access modes for Output #1: Card Only, Card or Code, and Card with Code
- Output #2 may have either a card or a code programmed for each user.



SK-1323-SPQ shown

Specifications

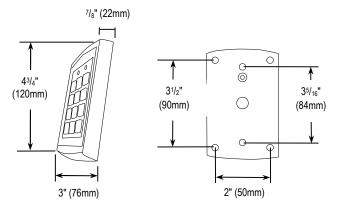
Model		SK-1323-SDQ	SK-1323-SPQ
Operating voltage		12~24 VAC/VDC	
Current draw	Standby	40mA@12VDC	
	Active	70mA@12VDC	
Relay outputs	Output #1	1A@30VDC, Form C, NO/NC/COM	
	Output #2	1A@30VDC, Form C, NO/NC/COM	
Egress inputs	Input #1	N.O. ground	
	Input #2	N.O. ground	
Door sensor input		N.C. ground	
Tamper sensor		Optical	
Operating temperature		-4°~122° F (-20°~50° C)	
Keypad LED life		60,000 hours (over 6.8 years)	
Weight		1-lb 2-oz (510g)	
Proximity reader frequency		N/A	125kHz
Proximity reader distance		N/A	115/16" (5cm)

SECO-LARM® U.S.A., Inc.

16842 Millikan Avenue, Irvine, CA 92606

Phone: (949) 261-2999 | (800) 662-0800 **Fax:** (949) 261-7326 **Website:** www.seco-larm.com **Email:** sales@seco-larm.com

Dimensions



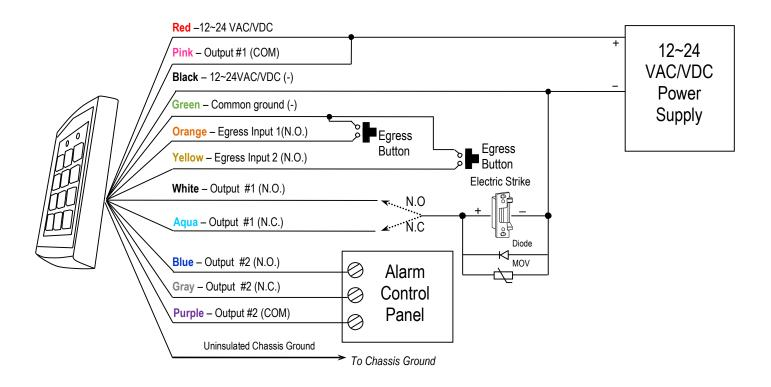


Copyright © 2021 SECO-LARM U.S.A, Inc. All rights reserved.

All trademarks are the property of SECO-LARM U.S.A., Inc. or their respective owners.

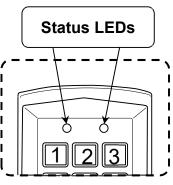
The SECO-LARM policy is one of continual development. For that reason, SECO-LARM reserves the right to change prices and specifications without notice. SECO-LARM is not responsible for misprints.

Wiring Diagram



Status LEDs

Left LED	Right LED	Keypad Status	
OFF	Green	Power ON	
OFF	Orange	Programming Mode	
Green	Orange flashing	Waiting to program code/card* (card+code access mode)	
Red	Orange flashing	Code/card* already present	
Green	Green	Relay 1 activated	
Red	Green	Relay 2 activated	
Orange	Green	Relay 1 and 2 both activated	
Orange	Orange	Restoring factory defaults	
Green/Yellow flashing	Green	Waiting for code/card entry* (card+code access mode)	
OFF	OFF	Power OFF / Clearing user codes	



*Card operation with SK-1323-SPQ only.